Group Financial Highlights



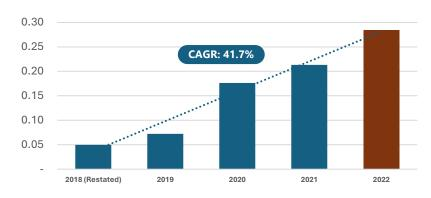
Revenue

(in RM'bil)



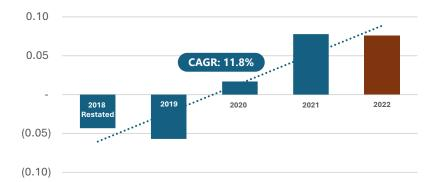
EBITDA

(in RM'bil)



(Loss)/Profit **Before Tax**

(in RM'bil)



(Loss)/Profit **After Tax**

(in RM'bil)

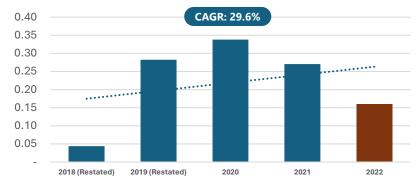
*Continuing Operations



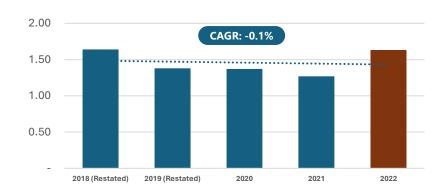
Group Financial Highlights



Net Current Assets (in RM'bil)



Net Assets (in RM'bil)



Net Tangible Asset (in RM'bil)

